

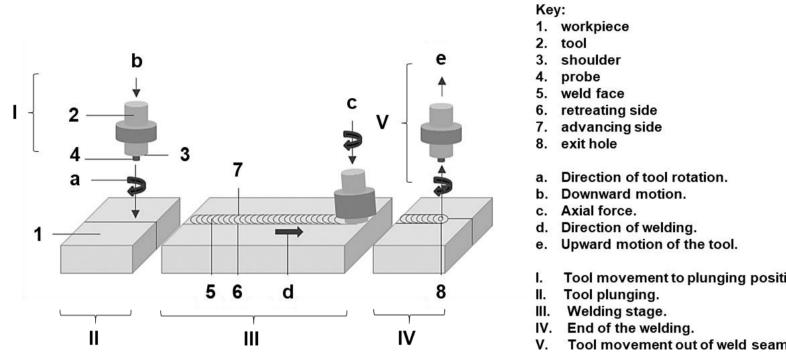
### www.tu-ilmenau.de

# Investigation of the directional characteristics of the emitted airborne sound by Friction Stir Welding for online process monitoring

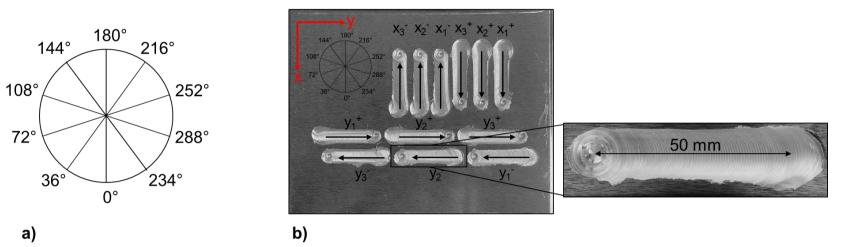
Michael Grätzel; Sven Other; Benedikt Stoll; Maximilian Rohe; Michael Hasieber; Torsten Löhn; Jörg Hildebrand; Jean Pierre Bergmann (TU Ilmenau, Production Technology Group) András Kátai; Kati Breitbarth; Joachim Bös (Fraunhofer IDMT, Business Unit Industrial Media Applications)

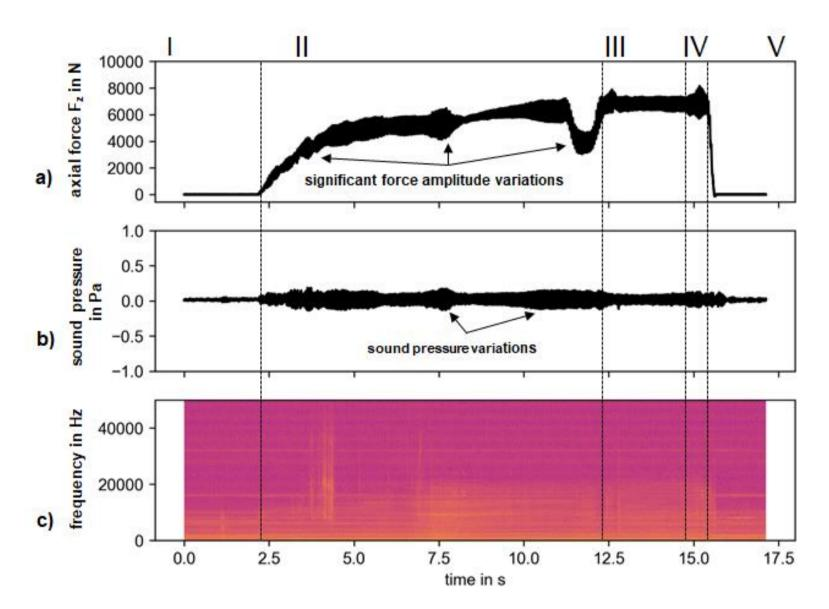
#### Introduction

• FSW (Friction Stir Welding) is a solid-state technology mainly used for joining of aluminum alloys



- microphone and mount are attached to the spindle via adapter plate, which provides ten different microphone positions (in 36° steps) (see Figure 3a)
- distance between the microphone and the tool center point remained constant at 150 mm





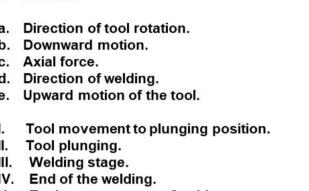


Figure 1 : FSW operation principle and process stages

Aim: detect weld seam irregularities during the welding process by using signals from the joining process or the welding setup (e.g. mechanical loads, forces, torque, spindle motor current Temperature, vibrations as well as audio signals)

New approach: analyzing airborne sound in the audible range for FSW process monitoring

#### **Pre-study**

- 1) evaluation of the correct mounting position of a suitable microphone
- 2) investigation, whether airborne sound signal can depict varying FSW process stages
- 3) usage of audio signals for detection of weld seam irregularities

## **Experimental Design**

robotized force-controlled FSW setup from Grenzebach

Figure 3: a) varying rotation angles compared to the welding direction and b) FSW weld seams joined in  $\pm x$  and  $\pm y$  direction with an enlarged section of a weld seam

#### **Experiment implementation**

- positioning of the microphone could be crucial for picking up audio signal
- directional characteristics of the process are assessed at various points in order to obtain those positions at which the strongest sound signal is emitted
- 50 mm long weld seams were recorded acoustically (three for each direction in +x, -x, +y, and -y see Figure 3b)

#### **Results and discussion**

1) Analysis of the directionality of the FSW process by using polar plots 180°

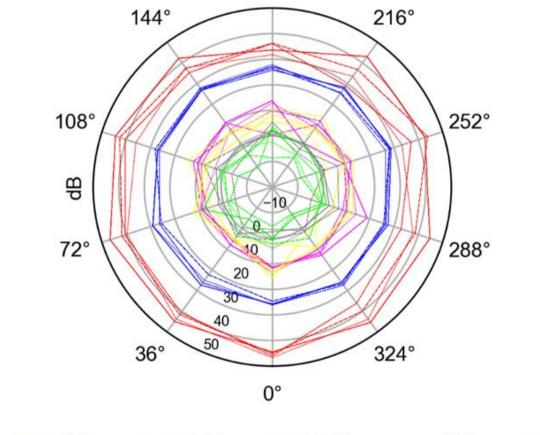


Figure 5: a) Axial force  $F_z$ , b) sound pressure, and c) spectrogram of the acoustic signal as a function of time and process stages I-V

3) Analysis of weld seam irregularities by using audio signals

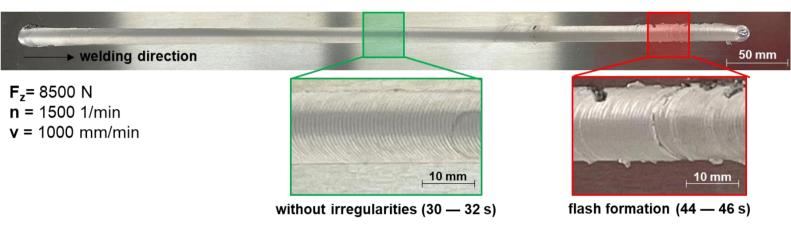
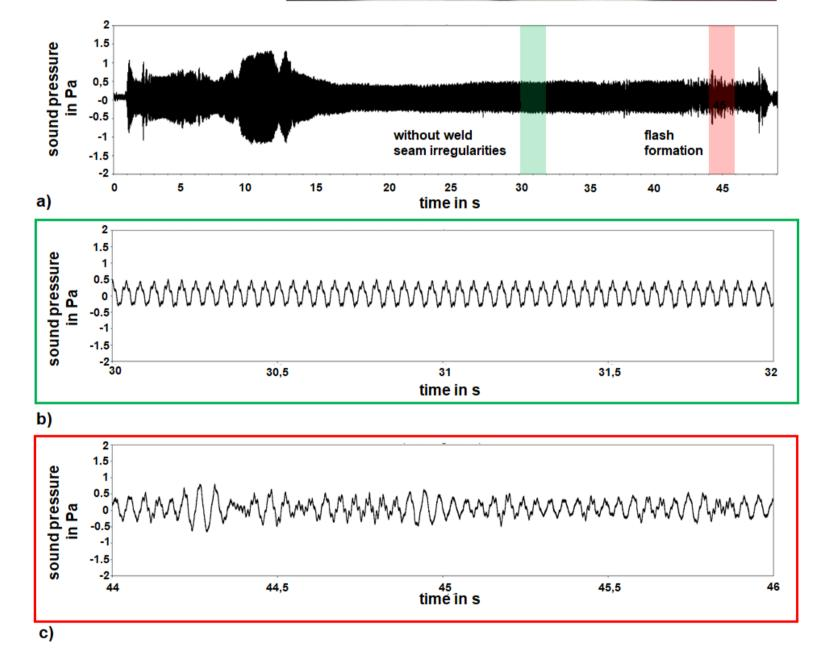



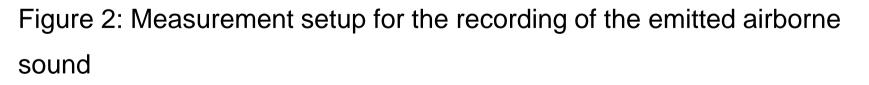
Figure 6: Varying surface quality at the center and end of the weld seam

Weld seam irregularities-free and flash formation detectable



Maschinenbau GmbH using a KUKA KR500 heavy duty robot (axial force of up to 10 kN, maximum rotational speed of up to 14000 1/min)





- spindle of the robot is equipped with a condenser microphone (frequency range from 20 to 20.000 Hz similar to the human hearing range)
- attempt with microphone sE 8 (cardioid characteristics, (see Figure 2)
- microphone is mounted to the robot via elastic microphone shock mounts to protect it from vibrations and thus avoid distortion of the signals (see Figure 2)

Figure 4: Comparative polar plot of selected frequencies as function of all directions

- relevant frequency levels are equally attenuated in all directions
- no significant differences between the process directions [+x, -x, +y, and -y recognized]
- directionality of the FSW process has no direct preferred direction
- 2) Comparison of process forces and audio signal
- changes in the force signal are predominantly also visible in the audio signal (see Figure 5a-c)

Figure 7: a) FSW weld seam and sound pressure b) without weld seam irregularities, and c) during flash formation

- areas without weld seam irregularities show an almost stable sound pressure signal
- area with flash formation exhibits unstable audio signal  $\bullet$ with sound pressure variations

### Conclusion

- free mounting positions of the airborne sound microphone during the FSW process could be proven
- relevant FSW process stages are detectable in the airborne sound signal
- general applicability of airborne sound signals for detecting weld seam irregularities was investigated

# Technische Universität Ilmenau

## Fraunhofer Institute for Digital



#### Acknowledgement:

This research and development project is funded by the German

Faculty of Mechanical Engineering

Production technology Group

Gustav-Kirchhoff-Platz 2

98693 Ilmenau Germany

Media Technology IDMT

Industrial Media Applications

Ehrenbergstraße 31

98693 Ilmenau Germany

E-Mail: info.fertigungstechnik@tu-ilmenau.de E-mail: info@idmt.fraunhofer.de

Phone: +49 3677 69-2981

Phone: +49 3677 467-0

**Fraunhofer IDMT** 



Federal Ministry of Education and Research (BMBF) within the

"Anwendung von Methoden der Künstlichen Intelligenz in der Praxis"

Program (funding number 01IS20001F) and implemented by the Project

Management Agency (PT-DLR) at the DLR (German Aerospace

Center). The author is responsible for the content of this publication

SPONSORED BY THE

